

#### **Investor Relations**

9M 2023 Performance



#### Fact Sheet about PT Selamat Sempurna Tbk

- □ PT Selamat Sempurna Tbk is the flagship of ADR Group (Automotive Division)
- □ The Largest Filter Manufacturer in the region
- □ The Most Comprehensive range of products
- Serve more filtration and radiator products than any other auto component company
- Exported to more than **120** countries worldwide
- Trademark Registration in more than **100** countries worldwide
- Over 90% of our revenue is recurring aftermarket revenue
- □ Strong Balance Sheet and Cash Flow



#### **Production Plant - Indonesia**



**Kapuk Plant (Radiator Facilities)** 



**Tangerang Plant (Filter Other Products & Subsidiaries)** 



Filters : 96 millions pieces per year



Radiators: 1.95 millions pieces per year

#### **Product Range**

- With more than 8,000 part numbers available for automotive and heavy duty applications, we serve wide range of products than any other auto component company.
- With additional <u>+</u> 500 part numbers every year.





#### **Brand Names**

Our Product brand names are well recognized in the after market as well as OEM & OES, both locally and internationally. Some of our brand names are:













## List of OEM/OES

- ANTONIO CARRARO
- ATLAS COPCO
- BOMAG
- CARRIER
- CLARK
- CNHI
- DAIHATSU
- GEHL
- HINO
- HITACHI
- HUPPENKOTHEN

- HYSTER
- HYUNDAI
- ISEKI
- ISUZU
- KATO
- KOHLER
- KUBOTA
- LIEBHERR
- MANITOU
- MATHIEU
- MAZDA

- MITSUBISHI
- NANNI DIESEL
- NISSAN
- SCHAFFER
- SDE
- SUMITOMO
- SUNWARD
- SUZUKI
- TAKEUCHI
- TOYOTA
- VESTAS

- VOLVO
- YALE
- YANMAR



### **Technical Assistance**

### **Filters**

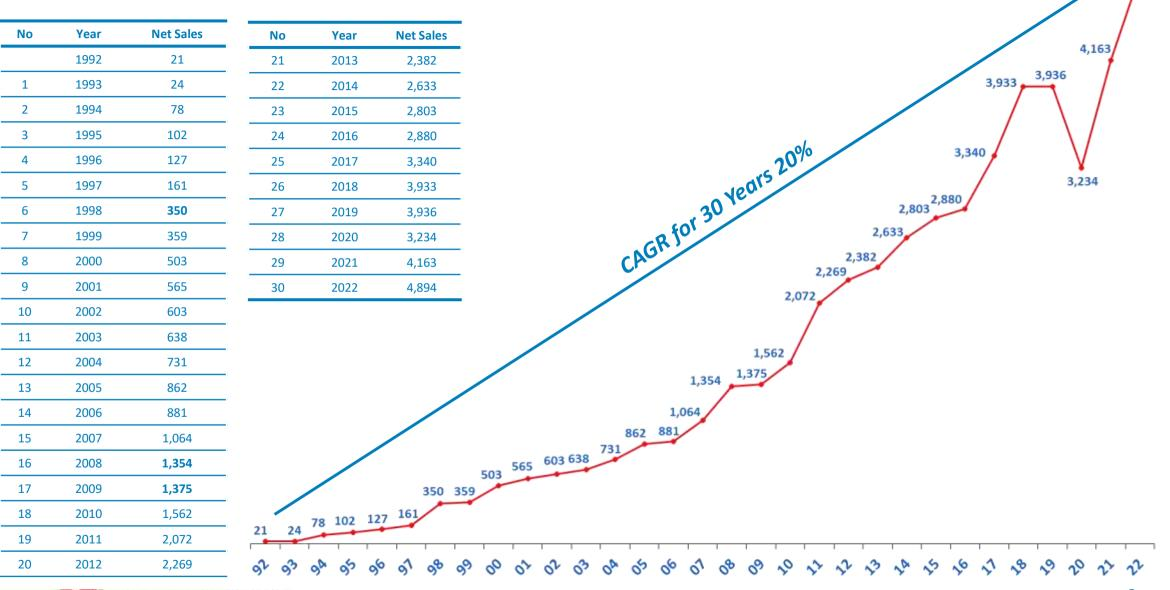
- 1984: Donaldson Company Inc., USA (PT Panata Jaya Mandiri)
- 1985: Mahle Japan Limited, Japan (formerly Tsuchiya Manufacturing Co. Ltd., Japan)
- 1988: Tokyo Roki Co., Ltd., Japan (PT Selamat Sempurna Tbk)

#### **Radiators & Others**

- **1979:** Tokyo Radiators Mfg. Co. Ltd., Japan (Radiator PT Selamat Sempurna Tbk)
- **1982:** Usui Kokusai Sangyo Kaisha Ltd., Japan (Brake Pipes PT Selamat Sempurna Tbk)
- **1989:** ShinMaywa Industrial Co. Ltd., Japan (PT Hydraxle Perkasa)
- 2013: Sueyoshi Kogyo Co. Ltd., Japan (Fuel Tank and Hydraulic Tank for Construction Machinery - PT Selamat Sempurna Tbk)



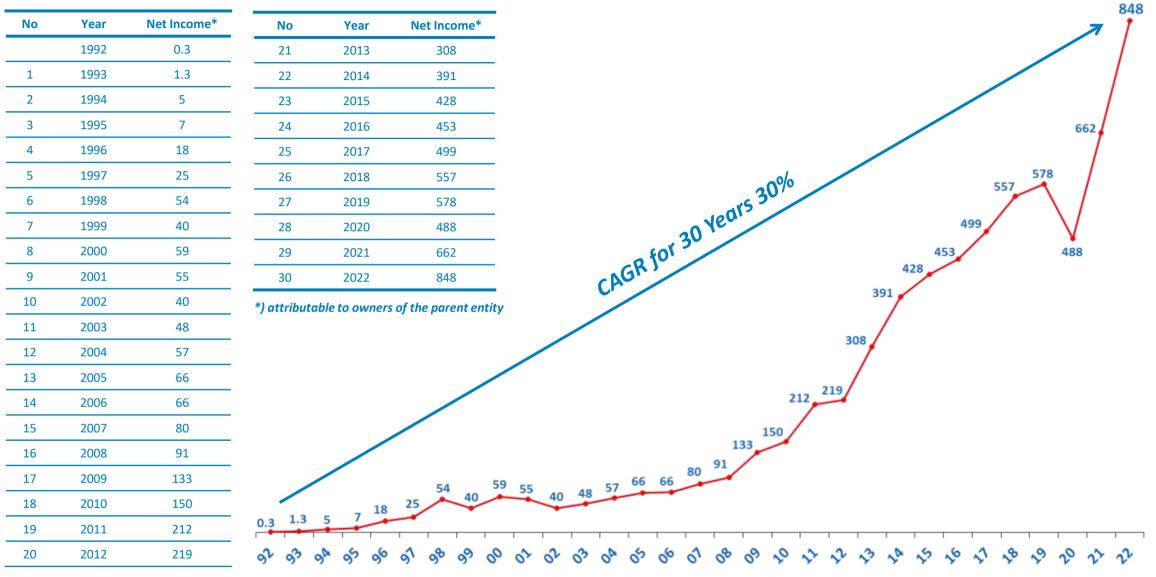
## 30 Years of CAGR Sales





•4,894

## 30 Years of CAGR Net Income

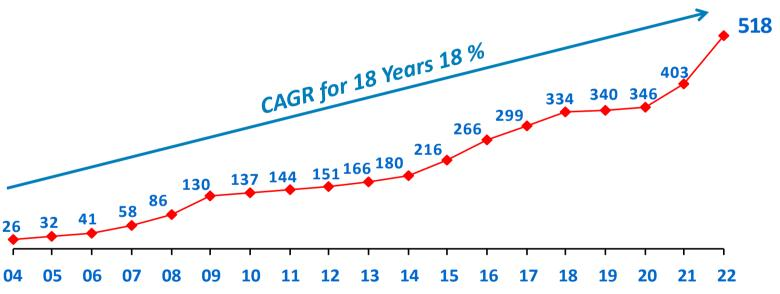




## 18 Years Consecutive Dividend Payment Growth

ayout atio			Net Inc (In Bio		Total Dividen Bio ID	L	Book Year	No	Payout Ratio	Net Income (In Bio IDR)	Total Dividend (In Bio IDR)	Book Year	No
51%	6	8	848		518.04		2022	18	45%	57	25.97	2004	
56%	6	5	695	*)	460.69		2023		49%	66	32.47	2005	1
									62%	66	41.08	2006	2
									72%	80	57.59	2007	3
									94%	91	86.38	2008	4
									98%	133	129.57	2009	5
									91%	150	136.77	2010	6
R fo	CAGE								68%	212	143.97	2011	7
									69%	219	151.17	2012	8
									54%	308	165.56	2013	9
151	144	137	<b>30</b> <sup>1</sup>	1					46%	391	179.96	2014	10
			50	86	58				50%	428	215.95	2015	11
					50	41	32	26	59%	453	266.34	2016	12
				-	-	I		_	60%	499	299.45	2017	13
12	11	10	09	<b>08</b>	07	06	05	04	60%	557	334.00	2018	14
									59%	578	339.76	2019	15
				-			end Dist		71%	488	345.52	2020	16
	R 144 Bi ' 144 Bio						Dividen erim Div	Final (* *) 1 <sup>st</sup> Int	61%	662	403.11	2021	17

- Paid quarterly dividend since 2015 = 35 times
- Increased annually for 18 years
- Total Dividend paid since 1996 Rp4.61 Trillion



Final Dividend For 2022 Financial Year: IDR 144 Bio on June 14, 2023\*) 1st Interim Dividend For 2023 Financial Year: IDR 144 Bio on May 24, 2023\*) 2nd Interim Dividend For 2023 Financial Year: IDR 144 Bio on August 23, 2023\*) 2nd Interim Dividend For 2023 Financial Year: IDR 144 Bio on August 23, 2023\*) 2nd Interim Dividend For 2023 Financial Year: IDR 144 Bio on August 23, 2023

\*) 3<sup>rd</sup> Interim Dividend For 2023 Financial Year : IDR 173 Bio on November 22, 2023

#### DIVIDEND POLICY, Dividend percentage of net income are:

- Net income up to Rp 10 billion : 35% ;
- Net income above Rp 10 billion Rp 30 billion : 40% ;
- Net income above Rp 30 billion : 45%.



**Summary Performance 9M 2023** 



\* attributable to owners of the parent entity



### **Comparative Financial Highlights**

<b>Financial Highlights</b>	9 Months	s Ended	Increase /	0/	Compare Q to Y	
Financial Highlights	9M 2023	9M 2022	(Decrease)	%	9M 2023	2022
Net Sales	3,764	3,649	115	3%	3,764	4,894
Gross Profit	1,287	1,162	124	11%	1,287	1,605
Operating Profit	945	884	61	7%	945	1,174
Profit for the period attributable to:						
Owners of the parent entity	695	639	56	9%	695	848
Non-controlling Interests	71	66	5	7%	71	88
Current Assets	3,268	3,191	78	2%	3,268	3,122
Total Assets	4,525	4,385	140	3%	4,525	4,380
Current Liabilities	638	822	(184)	(22%)	638	705
Total Liabilities	972	1,175	(203)	(17%)	972	1,061
Equity attributable to:						
<b>Owners of the Company Entity</b>	3,141	2,805	336	12%	3,141	2,896
Non-controlling Interests	412	405	7	2%	412	423
EPS	121	111	10	9%	121	147



Amount In Billion Rupiah except Earning per Share

## **Financial Ratio**

Financial Datic	Compare	e Q to Q	Compare Q to Y		
Financial Ratio	9M 2023	9M 2022	9M 2023	2022	
Net Sales Growth	3%				
Total Asset Growth	3%	3%			
Total Equity Growth	11%	7%			
Gross Profit Margin	34%	34% 32% 34%		33%	
Operating Margin	25%	24%	24% 25%		
Profit Margin*	18%	18%	18%	17%	
Return on Assets	17%	16%	17%	21%	
Return on Equity*	20%	20%	20%	26%	
Total Debt/Total Assets	21%	27%	21%	24%	
Total Debt/Total Equity	27%	37%	27%	32%	
Current Ratio	512%	388%	512%	443%	



### Sales Performance 9M 2023 (9 Months Ended)

Market		Sales	Increase /	(Decrease)		
Market	9M 2023	%	9M 2022	%	IDR	%
Domestic	1,519	40%	1,340	37%	179	13%
Overseas	2,245	60%	2,309	63%	(64)	(3%)
Total	3,764	100%	3,649	100%	115	3%

Droduct		Sales (I	Increase /	(Decrease)		
Product	9M 2023	%	9M 2022	%	IDR	%
Filter	2,723	72%	2,576	71%	147	6%
Radiator	331	9%	406	11%	(75)	(19%)
Body Maker	271	7%	261	7%	10	4%
Trading	1,073	29%	1,000	27%	73	7%
Others	180	5%	319	9%	(139)	(44%)
(Elimination)	(814)	(22%)	(913)	(25%)	(99)	(11%)
Total	3,764	100%	3,649	100%	115	3%



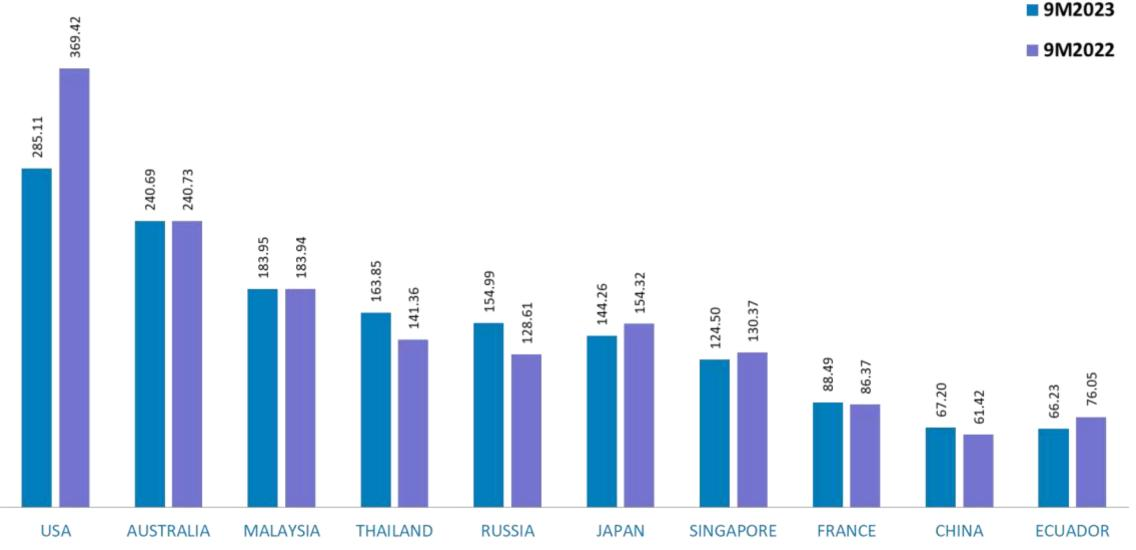
## **Sales by Geographical**

Coographical	9M 2	2023	9M :	Increase /	
Geographical	IDR	%	IDR	%	(Decrease)
Domestic	1,519	40%	1,340	37%	13%
Overseas					
Asia	950	25%	946	26%	0.4%
America	531	14%	614	17%	(14%)
Europe	420	11%	412	11%	2%
Australia	275	8%	271	7%	1%
Africa	69	2%	66	2%	5%
Total	3,764	100%	3,649	100%	3%



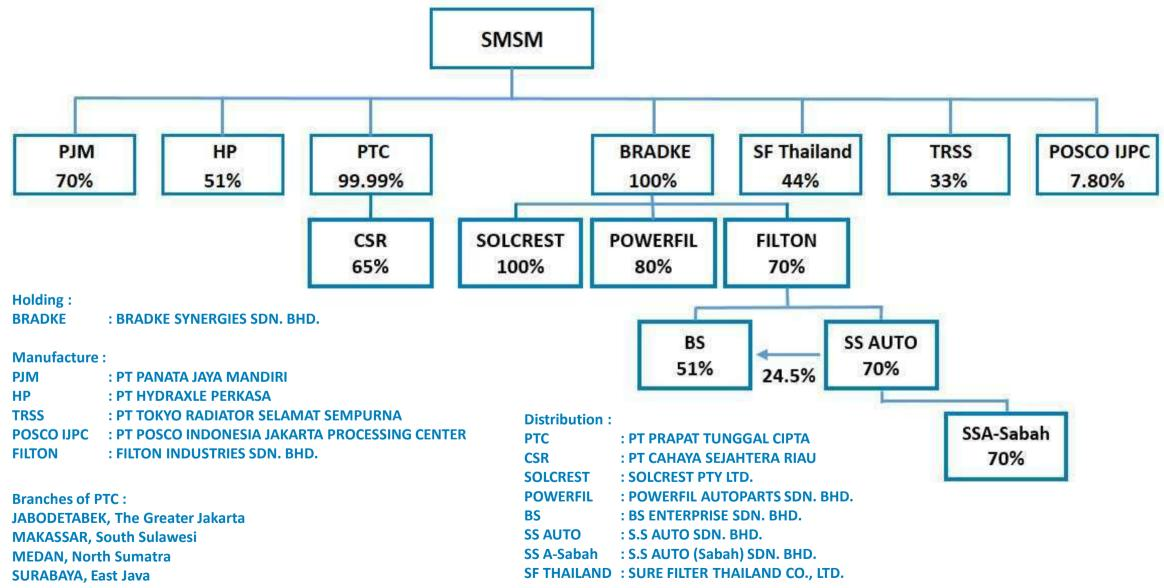
## **Top 10 Export Destinations by Countries**

#### (sort by sales 9M 2023 - in Bio IDR)



PT SELAMAT SEMPURNA Tbk

## Structure of Company with the Subsidiaries and Associates





## **PT** PT Panata Jaya Mandiri – PJM (Subsidiary Company)

- SMSM owns a 70% stake in PJM
- □ Joint venture with Donaldson Company Inc., USA

<b>Financial Highlights</b>	9 Month	ns Ended	Inc/(Decr)	Compare	Compare Q to Y	
Financial Highlights	9M 2023 (U)	9M 2022 (U)	%	9M 2023 (U)	2022 (A)	
Net Sales	881	893	(1%)	881	1,155	
Gross Profit	214	183	17%	214	267	
Operating Profit	166	154	8%	166	206	
Profit for The Period	132	121	10%	132	160	
Total Current Assets	617	615	0.3%	617	606	
Total Assets	748	744	1%	748	739	
Total Current Liabilities	141	166	(15%)	141	147	
Total Liabilities	179	213	(16%)	179	191	
Total Equity	570	530	7%	570	548	





A= Audited

# PT Hydraxle Perkasa – HP (Subsidiary Company)

- SMSM owns a 51% stake in HP
- □ Manufacture dump hoist and body maker of dump truck, trailer, mixer, and tank

	9 Month	9 Months Ended		Compare Q to Y	
Financial Highlights	9M 2023 (U)	9M 2022 (U)	%	9M 2023 (U)	2022 (A)
Net Sales	304	293	4%	304	391
Gross Profit	54	60	(10%)	54	76
Operating Profit	41	49	(15%)	41	53
Profit for The Period	38	34	12%	38	42
Total Current Assets	161	210	(23%)	161	191
Total Assets	252	296	(15%)	252	283
Total Current Liabilities	38	52	(27%)	38	41
Total Liabilities	54	74	(27%)	54	59
Total Equity	198	222	(11%)	198	224



U= Unaudited Amount in Billion Rupiah

## **PT Prapat Tunggal Cipta – PTC (Subsidiary Company)**

- SMSM owns a 99.99% stake in PTC
- □ Sole distributor that specializes on the trading of the Company products in Indonesia aftermarket sectors

<b>Financial Highlights</b>	9 M	onths Ended	Inc/(Decr)	Compare	Q to Y
Financial Highlights	9M 2023 (	U) 9M 2022 (U)	%	9M 2023 (U)	2022 (A)
Net Sales	599	541	11%	599	730
Gross Profit	169	152	11%	169	205
Operating Profit	120	105	14%	120	140
Profit for The Period*	94	82	16%	94	109
Total Current Assets	495	436	14%	495	432
Total Assets	543	480	13%	543	483
Total Current Liabilities	117	130	(10%)	117	114
Total Liabilities	141	155	(9%)	141	141
Total Equity	402	325	24%	402	343
	U= Unaudited	Amount in Billion Rup	iah		
PT SELAMAT SEMPURNA Tbk MEMBER OF ADR GROUP	A= Audited	*) attributable to own	ers of the parent en	tity	

## Bradke Synergies Sdn Bhd – BRADKE (Subsidiary Company)

#### SMSM owns a 100% stake in Bradke

Bradke is the Holding Company which had subsidiaries of which are (i) Manufacturing of filters product & the Company's Supplier for machinery (Filton Industries Sdn Bhd), the Company's sole distributor of filter products in Malaysia & Australia (Powerfil Auto Parts Sdn Bhd, SS Auto Sdn Bhd, Solcrest Pte Ltd)

<b>Financial Uighlighte</b>	9 Month	ns Ended	— Inc/(Decr) % -	Compare Q to Y		
Financial Highlights	9M 2023 (U)	9M 2022 (U)		9M 2023 (U)	2022 (A)	
Net Sales	136	128	6%	136	170	
Gross Profit	48	43	11%	48	58	
Operating Profit	18	15	25%	18	21	
Profit for The Period*	10	7	30%	10	10	
Total Current Assets	98	97	1%	98	98	
Total Assets	176	174	1%	176	176	
Total Current Liabilities	36	38	(4%)	36	40	
Total Liabilities	64	67	(4%)	64	69	
Total Equity	112	107	5%	112	106	



U= Unaudited Amount in Million Ringgit Malaysia

\*) attributable to owners of the parent entity



□ SMSM owns a 44% stake in SF Thailand

A= Audited

□ SF Thailand is the Company's sole distributor of filter and radiator products in Thailand

Financial Highlights	9 Monti	ns Ended	Inc/(Decr)	Compare Q to Y	
Financial Highlights	9M 2023 (U)	9M 2022 (U)	%	9M 2023 (U)	2022 (A)
Net Sales	232	242	(4%)	232	317
Gross Profit	68	70	(2%)	68	81
Operating Profit	10	13	(25%)	10	15
Profit for The Period	4	9	(58%)	4	8
Total Current Assets	182	225	(19%)	182	208
Total Assets	423	441	(4%)	423	429
Total Current Liabilities	96	136	(30%)	96	62
Total Liabilities	216	236	(9%)	216	225
Total Equity	207	204	1%	207	204



U= Unaudited Amount in Million Baht Thailand

## **TRSS** PT Tokyo Radiator Selamat Sempurna (Associate Company)

- SMSM owns a 33% stake in TRSS
- □ Joint venture with Tokyo Radiator Mfg. Co. Ltd

Financial Highlights	9 Month	ns Ended	Inc/(Decr)	Compare Q to Y	
Financial Highlights	9M 2023 (U)	9M 2022 (U)	%	9M 2023 (U)	2022 (U)
Net Sales	138	144	(4%)	138	200
Gross Profit	34	33	5%	34	46
Operating Profit	21	21	1%	21	30
Profit for The Period	18	18	0.3%	18	25
Total Current Assets	139	126	11%	139	139
Total Assets	166	154	8%	166	167
Total Current Liabilities	29	31	(7%)	29	38
Total Liabilities	47	50	(6%)	47	57
Total Equity	119	104	15%	119	110



U= Unaudited

# **POSCO PT POSCO Indonesia Jakarta Processing Center (Associate Company)**

SMSM owns a 7,80% stake in POSCO IJPC

A= Audited

□ *Joint venture* with POSCO and POSCO International Corporation

<b>Financial Highlights</b>	9 Months Ended		Inc/(Decr)	Compare Q to Y	
	9M 2023 (U)	9M 2022 (U)	%	9M 2023 (U)	2022 (A)
Net Sales	207	214	(3%)	207	285
Gross Profit	9	7	25%	9	9
Operating Profit	5	4	37%	5	4
Profit for The Period	2	2	(0.2%)	2	1
Total Current Assets	135	151	(10%)	135	135
Total Assets	166	183	(10%)	166	167
Total Current Liabilities	114	134	(15%)	114	118
Total Liabilities	115	134	(15%)	115	118
Total Equity	51	49	4%	51	48



U= Unaudited Amount in Million USD

#### Achievement 2023

Month	Achievement
March	"Kaizen Cost in 2022" for the outstanding performance & support from PT HINO Motors Manufacturing Indonesia.
May	"The Best Contribution and Performance 2022" from PT Suzuki Indomobil Sales.
	"The Best Vendor Performance 2022" from PT Suzuki Indomobil Sales.
June	"High Dividend & High Growth" from Tempo.co and Idnfinancials.com.
September	"Best Non Financial Sector" and "Top 50 Mid Capitalization Public Listed Company" at the 14 <sup>th</sup> IICD Corporate Governance Conference & Award 2023".
	"KAKI Champion Companies" for SMSM's commitment to promote a clean business ecosystem in Indonesia from Indonesia's Collective Action Coalition Against Corruption (KAKI).
	Inclusion in Forbes Asia's "Best Under A Billion 2023".





## Q Sakura Filter Indonesia

tokopedia official store





🍯 buka mall



## Thank You

#### Visit us at www.smsm.co.id

## Follow us at 🞯 @sakurafilter.indonesia

This presentation has been prepared by PT Selamat Sempurna Tbk independently and is circulated for the purpose of general information only. It is not intended for the specific person who may receive this presentation The information in this presentation has been obtained from sources which we deem reliable. No warranty (expressed or implied) is made as to the accuracy or completeness of the information. All opinions and estimations included in this presentation constitute our judgment as of this date and are subject to change without prior notice. We disclaim any responsibility or liability whatsoever arising which may be brought or suffered by any person as a result of acting in reliance upon the whole or any part of the contents of this report and neither PT Selamat Sempurna Tbk and/or its affiliated companies and/or their respective employees and/or agents accepts liability for any errors, omissions, negligent or otherwise, in

this report and any inaccuracy herein or omission here from which might otherwise arise

#### Cautionary note on forward-looking statements:

This presentation may contain statements regarding the business of PT Selamat Sempurna Tbk and its subsidiaries that are of a forward-looking nature and are therefore based on management's assumptions about future developments. Forward-looking statements involve certain risks and uncertainties because they relate to future events. Actual results may vary materially from those targeted, expected or projected due to several factors. Potential risks and uncertainties includes such factors as general economic conditions, foreign exchange fluctuations, interest rate changes, commodity price fluctuations and regulatory developments. The reader and/or listener is cautioned to not unduly rely on these forward-looking statements. We do not undertake any duty to publish any update or revision of any forward-looking statements.

